
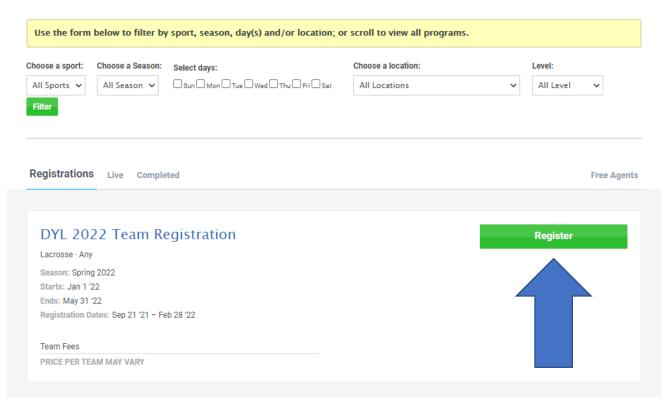
## 1. <u>www.doverlax.com</u> → Registration (top of red bar)



## 2. Click the Green Register Button

## **Club Team Registrations**

Check here often for news of upcoming club teams.



3. Create a login (if you do not have one)

Login

Login

Email

Password

Show Password

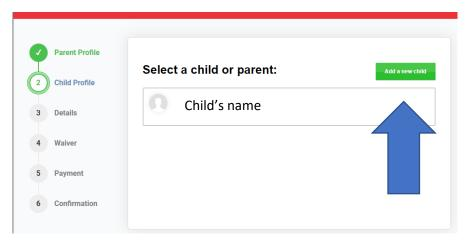
Log In

Forgot password?

By continuing you agree to LeagueApps Terms of

Service and Privacy Policy.

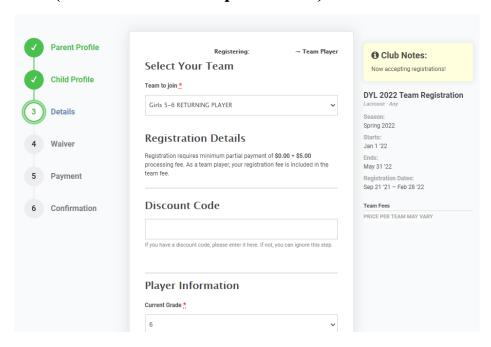
4. Select your child or add a new child.



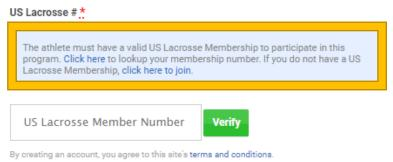
## 5. Select Team Player:



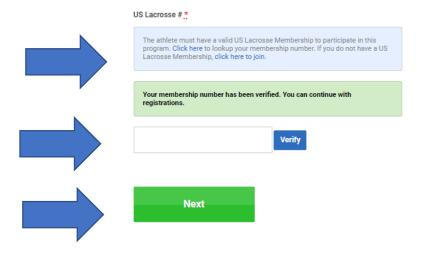
6. Fill out form. (Scroll down to complete form.)



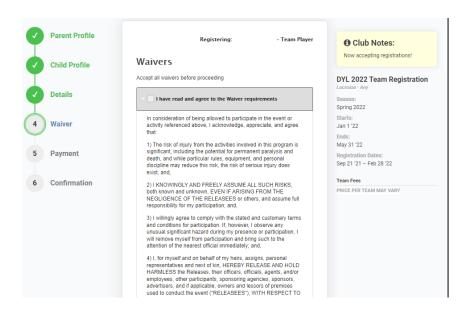
7. IMPORTANT: This year, players will need to renew or register for his/her US Lacrosse Number. Enter the current player's number or Join US Lacrosse to begin the registration process. Visit <a href="www.usalacrosse.com">www.usalacrosse.com</a>. USA Lacrosse is the governing body for the sport, and all players must be registered to join a team.



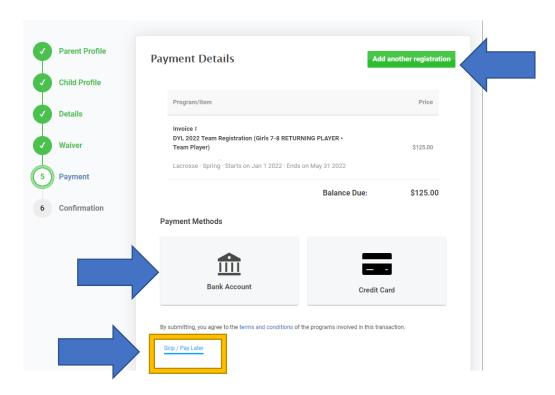
8. Once verified, click next.



9. Sign the Waiver. Scroll to the bottom and click Next.



10. Enter your credit card/bank information to complete process. If you choose to pay later, click "skip/pay later." If you need to register another child, click the green "Add another registration." All payments are due prior to uniform distribution.



11. Welcome to Dover Youth Lacrosse! The Club and coach will be in contact prior to the season.